multi-shift

your style, your comfort, your health.



RFM seating

for the long run

Contoured foam back cushions that cradle the back and lumbar support make Multi-Shift the right choice for long-term comfort and function. Easy-to-use ergonomic adjustments and tractor seat options allow a personalized fit. Top quality materials and structural integrity provide both stability and comfort - even for 24 consecutive hours of use. Multi-Shift is a smart choice in any work environment. A



OPTIONS



01A Folding Arm



04A Swing Arm



08A Pivot Arm



018A 360 Arm



25A Vertical/ Horizontal Arm



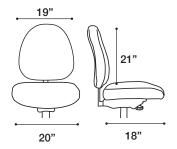
37A Four-Way Arm



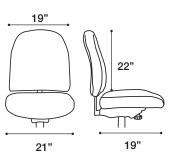
33 Seat Slider

- **A:** MULTI-SHIFT 98950-B-23A *Perk Auburn*
- **B:** MULTI-SHIFT 95050-B-25A *Fine Tune Ruby*
- **C:** MULTI-SHIFT 98250-B-37A Fuse Pimento
- **D:** MULTI-SHIFT 98950-B-23A *Perk Auburn*

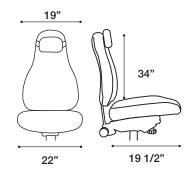
multi-shift



MEDIUM BACK







EXECUTIVE HIGH BACK

A good fit for every body

For more than 35 years, RFM Seating has built a reputation for offering workplace seating that focuses on ergonomics, smart style and solid craftsmanship. Based in the Pacific Northwest, RFM Seating offers chairs made to fit the individual with one of the largest selections of options available. RFM Seating's flexibility and commitment to customer service means Multi-Shift orders ship in just 10 days.

FEATURES & BENEFITS

- » Available in Medium, Managers and Executive High Back
- » Accommodates up to 350 lbs.
- » Meets CAL 117-2013
- » Offered in 6 seat options including the small, medium and large tractor seats
- » Fully upholstered outback, seat and back with edge guard
- » Ratchet back, seat slider and air lumbar available
- » Two multi-shift controls available
- » Dual density seat foam standard

To ensure the greatest protection for these chairs, we strongly recommend selecting one of the fabrics with over 250,000 double rubs (*Cross Check, Tuff Cloth,* and *Foundation10*).







